

WE CARE FOR THE RARE



Corporate presentation

August 2023

An integrated orphan drug company, focusing on late-stage development for commercialization

Disclaimer



THIS PRESENTATION AND ITS CONTENTS ARE NOT FOR RELEASE, PUBLICATION OR DISTRIBUTION, IN WHOLE OR IN PART, DIRECTLY OR INDIRECTLY, IN OR INTO OR FROM THE UNITED STATES OF AMERICA, CANADA, AUSTRALIA, JAPAN OR ANY JURISDICTION WHERE SUCH DISTRIBUTION IS UNIAWEUL.

IMPORTANT: You must read the following before continuing. The following applies to this document, the oral presentation of the information in this document by Egetis Therapeutics AB (the "Company") or any person on behalf of the Company, and any question-and-answer session that follows the oral presentation (collectively, the "Information"). In accessing the Information, you agree to be bound by the following terms and conditions.

The Information is not intended for release, publication or distribution, in whole or in part, directly or indirectly, in or into or from the United States of America, Canada, Australia, Japan or any other jurisdiction where such distribution would be unlawful. This presentation is not a prospectus or similar document and it has not been approved, registered or reviewed by the Swedish Financial Supervisory Authority nor any governmental authority or stock exchange in any jurisdiction.

The Information has been prepared by the Company and is intended to present background information on the Company, its business and the industry in which it operates. The Information contains summary information only and does not purport to be comprehensive and is not intended to be (and should not be used as) the sole basis of any analysis or other evaluation. The Information does not constitute or form part of and should not be construed as an offer or the solicitation of an offer to subscribe for or purchase securities of the Company, and nothing contained therein shall form the basis of or be relied on in connection with any investment activity. The Company shall not have any liability whatsoever (in negligence or otherwise) for any loss whatsoever arising from any use of the Information or otherwise arising in connection with this presentation.

By accessing this Information, you represent that such access does not violate any registration requirements or other legal restrictions in the jurisdiction in which you reside or conduct business. It is especially noted that the Information may not be accessed by persons within the United States or "U.S. Persons" (as defined in Regulation S under the Securities Act of 1933, as amended (the "Securities Act") unless they are qualified institutional buyers "QIBS" as defined in Rule 144A under the Securities Act. By accessing the Information, you represent that you are (i): a non-U.S. person that is outside the United States or (ii) a QIB. Further, the Information may not be accessed by persons within the United Kingdom unless they are persons with professional experience in matters relating to investments falling within Article 19(5) of the Financial Services and Markets Act 2000 (Financial Promotion) Order 2005 as amended (the "Order"), a "qualified investors" falling within Article 2(e) of Regulation (EU) 2017/1129 as it forms part of English law by virtue of the European Union (Withdrawal) Act 2018 ("EUWA"), or high net worth entities falling within Article 49(2)(a) to (d) of the Order (each a "Relevant Person"). By accessing the Information, you represent that you are: (i) outside the United Kingdom or (ii) a Relevant Person.

The Information contains forward-looking statements. All statements other than statements of historical fact included in the Information are forward-looking statements. Forward-looking statements give the Company's current expectations and projections relating to its financial condition, results of operations, plans, objectives, future performance and business. These statements may include, without limitation, any statements preceded by, followed by or including words such as "target," "believe," "expect," "aim," "intend," "may," "anticipate," "estimate," "plan," "project," "will," "can have," "likely," "should," "would," "could" and other words and terms of similar meaning or the negative thereof. Such forward-looking statements involve known and unknown risks, uncertainties and other important factors beyond the Company's control that could cause the Company's actual results, performance or achievements to be materially different from the expected results, performance or achievements expressed or implied by such forward-looking statements. Such forward-looking statements are based on numerous assumptions regarding the Company's present and future business strategies and the environment in which it will operate in the future. As a result, you are cautioned not to place undue reliance on such forward-looking statements.

No representation, warranty or undertaking, express or implied, is made by or on behalf of the Company as to, and no reliance should be placed on, the fairness, accuracy, completeness or correctness of the Information or the opinions contained therein. The Information has not been independently verified and will not be updated. The Information, including but not limited to forward-looking statements, applies only as of the date of this document and is not intended to give any assurances as to future results. The Company expressly disclaim any obligation or undertaking to disseminate any updates or revisions to the Information, including any financial data or forward-looking statements, and will not publicly release any revisions it may make to the Information that may result from any change in the Company's expectations, any change in events, conditions or circumstances on which these forward-looking statements are based, or other events or circumstances arising after the date of this document. Market data used in the Information not attributed to a specific source are estimates of the Company and have not been independently verified.

Agenda



- 1. An integrated orphan drug company, focusing on late-stage development for commercialization
- 2. Emcitate
 - Overview of MCT8-deficiency
 - Clinical experience with Emcitate
 - Regulatory pathway to submissions in EU and US
 - Commercial opportunity
- 3. Aladote*
 - Paracetamol/Acetaminophen overdose and clinical experience with *Aladote*
 - Regulatory pathway to submissions in EU and US
 - Commercial opportunity
- 4. The orphan drug segment
- 5. Summary
- A. Appendix

WE CARE FOR THE RARE

1.

An integrated orphan drug company, focusing on late-stage development for commercialization

An integrated orphan drug company, focusing on late-stage development for commercialization



- Dedicated orphan drug company Two late-stage assets: **Emcitate** and **Aladote***
- Target Emcitate MAA 2023 and NDA 2024
- Highly attractive orphan drug segment
- Plan to launch through small in-house commercial organization in the EU and North America
- **Strong team** with late-stage orphan clinical development, registration and commercialization experience from:



Listed on NASDAQ Stockholm (EGTX) HQ in Stockholm, Sweden ~30 FTEs















Building a sustainable orphan drug company

WE CARE

FOR THE RARE

Successfully develop *Emcitate* for EU submission in 2023 and US submission in 2024; *Aladote* post 2026

• Commercialize *Emcitate* and *Aladote* through an inhouse organization in Europe/ North America and partnerships in RoW

- Realize the full potential of our products via life-cycle management
- Ensure fast and broad access to our products for the benefit of patients worldwide
- Identify further assets that address the significant unmet medical need for patients with rare diseases
- Provide an open culture that encourages Collaboration, Courage & Commitment
- Egetis financial objective is to create increased value for shareholders in the long term

To bring unique therapies to patients with rare diseases that extend and improve quality of life

To create value for patients, society and shareholders by developing and providing a portfolio of unique products for the treatment of rare diseases with substantial medical need



MISSION



Termination of discussions regarding a potential acquisition of the Company



Announcement published on May 23, 2023

- Discussions, triggered by an unsolicited approach by an external party, have taken place between certain external parties and Egetis regarding a potential acquisition of the Company
- Discussions have now been terminated as the Board believes the contemplated offer and terms, while
 providing a premium to the current share price, considerably undervalued the long-term prospects of
 the Company
- "A transformative period for the Company, with several near-term value creating milestones and the Board of Egetis believes that the strategy to build an independent sustainable rare-disease company life remains the most long-term value creating alternative for our shareholders"
- As a consequence of this intense process and discussions, the timeline for the submission of the marketing authorisation application (MAA) for *Emcitate* (tiratricol) to the European Medicines Agency (EMA) has been extended from the second quarter to the early autumn of 2023

Orphan drug segment – a highly attractive opportunity



Shorter clinical development time¹

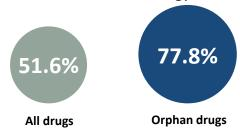
Phase II to launch Average # of years



Higher probability of success³

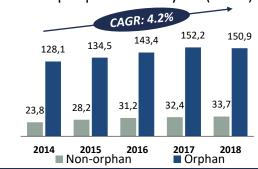
Phase III to approval

POS in metabolic/endocrinology indications



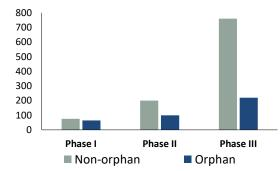
Higher attainable prices²

Mean cost per patient and year (USDk)

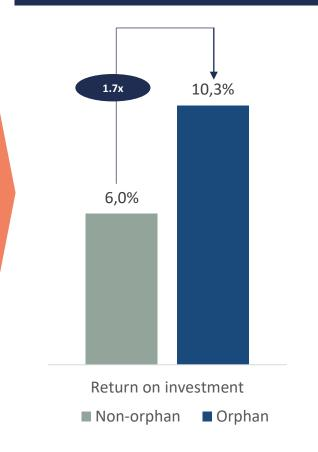


Fewer patients for clinical trials⁴

Patients per trial

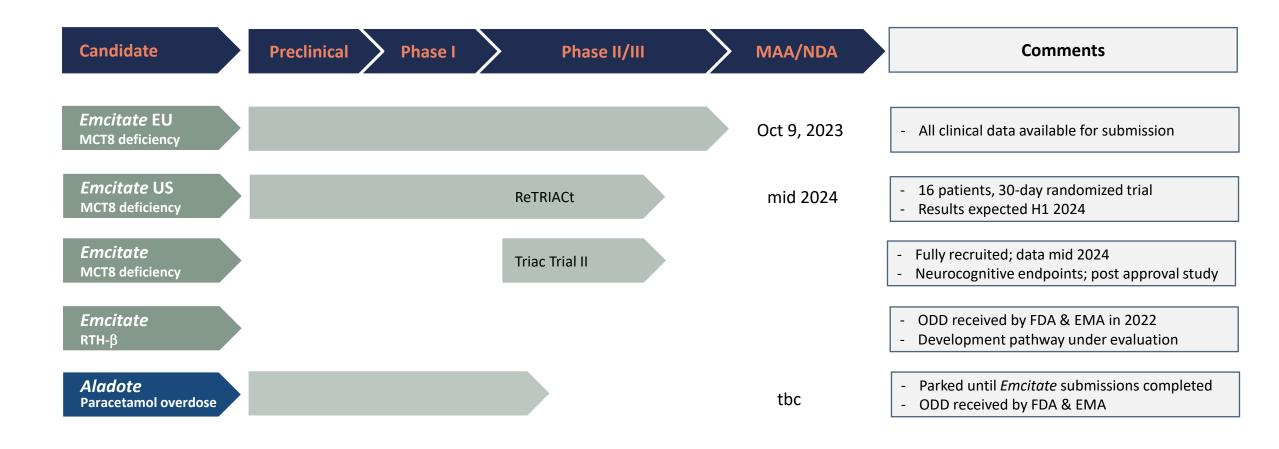


Orphan drugs attractive returns⁵



Pipeline overview

Planned Emcitate EU filing in 2023 and US filing in 2024



Two highly promising orphan drug candidates

Emcitate® – Therapy for MCT8 deficiency

- MCT8 deficiency affects ~1:70,000 males: high unmet medical need, no available treatment. No competing sponsored products in clinical development
- Orphan Drug Designation in EU & US
- US Rare Pediatric Disease Designation, eligible for Priority Review Voucher. Fast track designation granted by FDA
- Triac Trial I (Phase IIb) completed with significant and clinically relevant effects on T3 levels and chronic thyrotoxicosis
- Real-world data published 2021 confirms long-term efficacy and safety of Emcitate
- MAA on October 9, 2023 based on existing clinical data
- NDA in mid 2024 under fast-track designation, after conducting a 30 days placebo-controlled study (ReTRIACt) in 16 patients to verify the results on T3
- Triac Trial II fully recruited; to establish the effects of early intervention on neurocognitive development, previously seen in Triac Trial I. Results expected mid 2024
- Over 180 patients are being treated with Emcitate on a named patient basis – Expanded Access Program implemented as requested by the FDA

Aladote® – To prevent acute liver injury caused by paracetamol poisoning

- Paracetamol poisoning is one of the most common overdoses with >175,000 hospital admissions globally per annum
- No adequate treatment exists for increased risk patients
- Orphan drug designation (ODD) granted in the US & EU
- Successful results from Phase Ib/IIa study in paracetamol overdosed patients
- Pivotal Phase IIb/III study planned for marketing authorization application in both US and FU
- No competing products in clinical development
- In-house development parked until Emcitate submissions have been completed

Commercialisation of *Emcitate & Aladote*

Commercial infrastructure build up initiated

Strong success factors...

- High unmet medical need without competing compounds
- Centralized, focused target groups of specialists
- Top-down scientific sales approach
- Leading KOL support
- Treatment algorithms highly protocol driven

...for sustainable, profitable & lean commercialisation

- Building inhouse commercial capabilities for launch of Emcitate® and Aladote® in EU and US
- Small and focused footprint with an estimated < 50 FTEs considered sufficient for both assets
- Retain larger share of product revenues over time within Company
- **Commercialisation** in other territories through **partners**

Overview of MCT8 deficiency

MCT8 deficiency results in dysfunctional thyroid hormone trafficking

MCT8 deficiency has two co-manifestations

New Research Sheds Light on Thyroid Hormone Transport

- In 2002 the first thyroid hormone transporter (MCT8) was identified
 - Previously, thyroid hormone was incorrectly believed to be able to passively cross cellular membranes, without the need for a specific transporter
- Several additional transporters have been identified with preferential distribution across different tissue types and cells

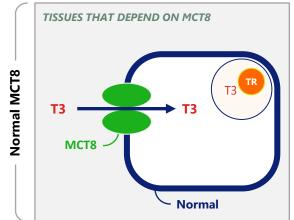
MCT8 Plays a Key Role in Neurocognitive Development

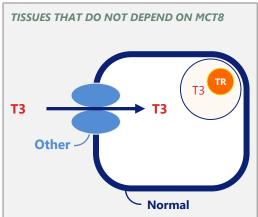
- MCT8 is the only thyroid hormone transporter in the cells of the blood brain barrier and neurons
- The human brain is dependent on thyroid hormone for its normal development. Absence of thyroid hormone in the CNS leads to disruption of neurocognitive development and results in severe neurocognitive and motor impairment

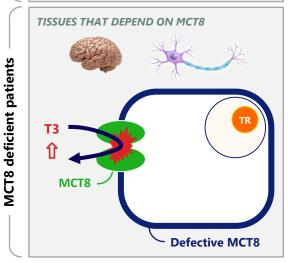
And Causes Many Additional Symptoms

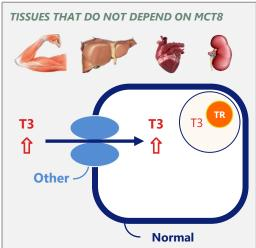
- Disrupted thyroid hormone homeostasis leads to an increase of peripheral serum T3 levels
- Tissues dependent on transport other than MCT8 suffer from too high levels of thyroid hormone:
 - Increased heart frequency, blood pressure and arrhythmias
 - Severe wasting and weight loss
 - Impaired liver / kidney function
 - Altered bone metabolism and blood lipids
 - Increased risk of sudden and premature death

MCT8 deficiency results in simultaneous too high and too low thyroid hormone levels – causing system wide issues









MCT8 deficiency: a detrimental condition with significant unmet medical need



What is MCT8 deficiency?

- · Genetic X-linked disorder
- Impaired thyroid hormone trafficking across cellular membranes
- MCT8 is a key thyroid hormone transporter in the body
- Prevalence 1:70,000 males



Patients with MCT8 Deficiency1)

What does it mean?

- Non-functional MCT8 protein: T3 cannot cross blood-brainbarrier
- Low amounts of thyroid hormone in the brain & CNS
- Disrupted feedback loop results in a compensatory increase in circulating thyroid hormone

 Simultaneous too high & too low thyroid hormone in different tissues

What are the challenges?

- Patients appear normal at birth
- Initial symptoms within the first months of life
- Severe intellectual disability
- Most patients never able to sit or walk; limited ability to communicate
- Life-long morbidity: agitation, CV symptoms, wasting & impaired life expectancy



 Heavily dependent on caregivers resulting in very high disease burden

How do you manage the disease?

- No available therapy
- Easy diagnosis once considered with readily available, low-cost lab-test
- Large proportion of patients remain undiagnosed with significant delay to diagnosis



 Significant unmet medical need: humanitarian, health economic, societal

Quick facts from natural history²

Median onset of symptoms: 4 months

Median age of diagnosis: 24 months

Patients surviving into adulthood: 70%

Severe intellectual disability: 100%

Ability to sit independently: 8%

Hypotonia, hypertonia

& persistence of primitive reflexes: 90%

Severe underweight: 75%

Cardiac arrythmias (PAC): 76%

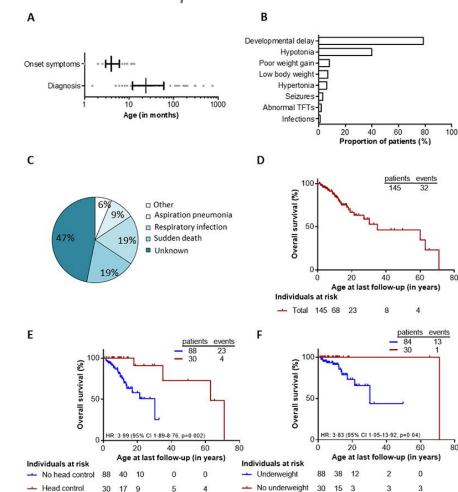
Median life expectancy: 35 years

Life long 24-hour care: 100%

Natural history study revealed poor survival with a high prevalence of treatable underlying risk factors

An international, retrospective, multicentre cohort study from 2014-2020 in 151 patients

- 151 patients were enrolled with 73 different MCT8 (SLC16A2) mutations
- Median age at diagnosis was 24.0 months
- 21% patients died; the main causes of mortality were pulmonary infection (six patients or 19%) and sudden death (six patients or 19%)
- Median OS was 35.0 years (95% CI 8.3-61.7)
- Individuals who did not attain head control by age 1.5 years had an increased risk of death compared with patients who did attain head control (p=0.0041)
- Patients who were underweight during age 1-3 years had an increased risk for death (p=0.021)
- The few motor & cognitive abilities of patients did not improve with age, as evidenced by the absence of significant correlations between biological age and scores on the Gross Motor Function Measure-88 and Bayley Scales of Infant Development III
- Tri-iodothyronine concentrations were above the age-specific upper limit in 96 (95%) of 101 patients and free thyroxine concentrations were below the age-specific lower limit in 94 (89%) of 106 patients. 59 (71%) of 83 patients were underweight. 25 (53%) of 47 patients had elevated systolic blood pressure above the 90th percentile, 34 (76%) of 45 patients had premature atrial contractions, and 20 (31%) of 64 had resting tachycardia
- The most consistent MRI finding was a global delay in myelination, which occurred in 13 (100%) of 13 patients



Multiple sources lead to consistent MCT8 deficiency incidence estimates



Relevant Sources & Data

Visser et al., Clinical Endocrinology 2013

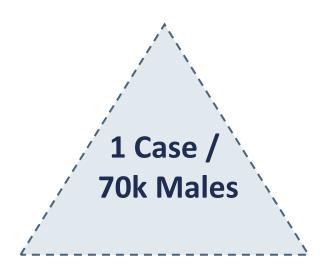
Neonatal Screening - Netherlands

Triac Trial II - Germany

Available Data Leads to Consistent MCT8 Deficiency Incidence Estimates

- Multiple cohorts of patients with Xlinked mental retardation under study
- MCT8 deficiency prevalence in studied populations implies a 1:50k-100k Male incidence perimeter
- 140k births & 70k Males a year with 1-2 diagnosed cases a year on average over the past years
- Implies more than 1:70k incidence
- 20 months of screening and 400k live births yielded 12 patients below 30 months of age
- Implies at least ~1:30k incidence

Supporting our Conservative Estimate



Orphan drug candidate

with clear scientific and mechanistic rationale and established safety profile

Difference normal MCT8 and deficiency of MCT8

 Thyroid hormone T3 requires transporters such as MCT8 to enter the target cells

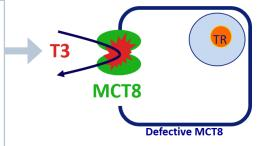
Normal MCT8

- Functional thyroid gland producing T3
- Production of functional MCT8
- → T3 cross cell membrane and enters target cell

T3 MCT8 Normal

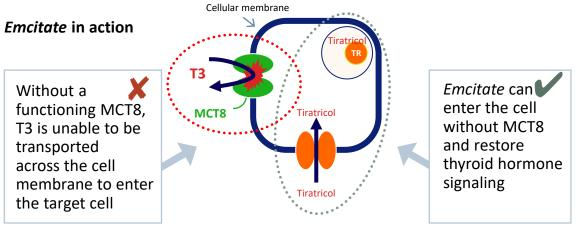
Mutated MCT8 X

- Functional thyroid gland producing T3
- Absence or loss of function of MCT8 on the cell surface
- → T3 cannot cross cell membrane and fails to enter cells



Emcitate (tiratricol) – Addressing MCT8 deficiency

- Tiratricol is a small molecule thyroid hormone T3 analogue
- Unlike T3, tiratricol can cross cellular membranes without a functional MCT8 transporter
- Tiratricol can bypass the problem in patients with MCT8 deficiency, enter MCT8 deficient cells and restore thyroid hormone signalling
- Experience from 40 years on the French market in a different indication, owned and controlled by the company



Emcitate® Overview



Lead candidate for addressing MCT8 deficiency, a condition with high unmet medical need and no available treatment



- Triac Trial I completed with significant and clinically relevant effects
- Erasmus Medical Center cohort study confirms long-term efficacy and safety for up to 6 years (2021)
- **Triac Trial II**, early intervention trial in young subjects to establish the effect on neurocognitive development, previously seen in Triac Trial I. Fully recruited Q2 2022, 22 patients. Results expected mid 2024



- Orphan drug designation in EU & US, US Rare Pediatric Disease Designation eligible for Priority Review Voucher
- Fast track designation granted by FDA
- Intend to submit MAA to the EMA based on existing clinical data on October 8, 2023
- US **NDA submission planned mid 2024**: A 30-day, placebo-controlled study in 16 patients will be conducted to verify the results on T3 levels seen in previous clinical trials and publications



- Incidence 1:70k males, no sponsor-initiated trials ongoing in MCT8 deficiency
- Analogue orphan drugs priced at premium
- Launched disease awareness initiatives to support diagnosis of MCT8 deficiency
- Over **180 patients** are being treated with *Emcitate* on an individual license or compassionate use basis, following individual regulatory approvals from national regulatory agencies
- Expected market exclusivity is 10 years in EU (ODD), 7 years in US (ODD)

Overview of completed Phase IIb – Triac Trial I



- Evaluate the efficacy and safety of oral administration of tiratricol in male patients with MCT8 deficiency of all ages
- Highly significant primary outcome Change in T3 serum concentrations
- Safe and tolerable
- Results published in The Lancet 2019

Secondary objective and results

- Change in other thyroid hormone function tests, thyrotoxic symptoms and markers
- Significant and clinically relevant effects observed across secondary endpoints

Description

- An international, single-arm, open-label, Phase II trial
- ClinicalTrials.gov identifier: NCT02060474

of patients

46 MCT8 patients in 9 countries

Timetable

- Initiated in 2014 (first patient in)
- Completed in 2018

THE LANCET

\ (1)

Effectiveness and safety of the tri-iodothyronine analogue Triac in children and adults with MCT8 deficiency: an international, single-arm, open-label, phase 2 trial

Stefan Groeneweg, Robin P Peeters, Carla Moran, Athanasia Stoupa, Françoise Auriol, Davide Tonduti, Alice Dica, Laura Paone, Mara Rozenkova, Jana Malikova, Adri van der Walt, Irenaeus F.M. de Coa, Anne McGowan, Gret a Lyons, Fernke K. Aarsen, Diana Barca, Ingrid M. van Beynum, MariekeM van der Knoop, Jurgen Jansen, Martien Manshande*, Roelineke J. Lunsing, Stan Nowak, Corstiaan A. den Uil, M. Carola Zillikens, Frank E Visser, Paul Vrijmoet h. Marie Clair e Y de Wit, Nicole I Wolf, Angelique Zandstra, Gautam Ambegoonkar, Yogen Singh, Yalanda B de Rijke, Marco Medici, Enrico S Bertini, Sylvia Deposeter, Jan Lebl, Marco Cappa, Linda De Meideir*, Heiko Krude, Dana Craiu, Federica Zibordi, Isabelle Oliver Petit, Michel Polak, Krishna Chatterjee, TheoJ Visser*, W Edward Visser

Background Deficiency of the thyroid hormone transporter monocarboxylate transporter 8 (MCT8) causes severe LinuxiDiabetesEnd intellectual and motor disability and high serum tri-iodothyronine (T_i) concentrations (Allan-Herndon-Dudley Patiented Online syndrome). This chronic thyrotoxicosis leads to progressive deterioration in bodyweight, tachycardia, and muscle 109/31, 2019 wasting, predisposing affected individuals to substantial morbidity and mortality. Treatment that safely alleviates peripheral thyrotoxicosis and reverses cerebral by pothyroidism is not yet available. We aimed to investigate the effects of treatment with the T, analogue Triac (3.3', 5-tri-iodothyroacetic acid, or tiratricol), in patients with MCT8 deficiency.

Methods In this investigator-initiated, multicentre, open-label, single-arm, phase 2, pragmatic trial, we investigated the "formannance nee no August effectiveness and safety of oral Triac in male paediatric and adult patients with MCT8 deficiency in eight countries in 2018, Prof Ormannance need no August 1981, Prof Ormannance need no August 1981, Prof Ormannance need no August 2018, Prof Ormannance need no August Europe and one site in South Africa. Triac was administered in a predefined escalating dose schedule-after the initial dose of once-daily 350 µg Triac, the daily dose was increased progressively in 350 µg increments, with the goal of attaining serum total T₃ concentrations within the target range of 1-4-2-5 nmol/L. We assessed changes in several clinical and biochemical signs of hyperthyroidism between baseline and 12 months of treatment. The prespecified Foota Freeton MO. primary endpoint was the change in serum T, concentrations from baseline to month 12. The co-primary endpoints MMMediciMO, Prof T) Vaser Ph were changes in concentrations of serum thyroid-stimulating hormone (TSH), free and total thyroxine (T.), and total WEVERSHIE, Septia reverse T, from baseline to month 12. These analyses were done in patients who received at least one dose of Triac and had at least one post-baseline evaluation of serum throid function. This trial is registered with Clinical Trials.gov, number (M. van Beynum MD).

Findings Between Oct 15, 2014, and June 1, 2017, we screened 50 patients, all of whom were eligible. Of these patients, four (896) patients decided not to participate because of travel commitments. 46 (9296) patients were therefore enrolled MMYAN det Knoop MSC. in the trial to receive Triac (median age 7-1 years [range 0-8-66-8]) . 45 (98%) participants received Triac and had at MCY deWit MD), Department least one follow-up measurement of thyroid function and thus were included in the analyses of the primary endpoints. Of these 45 patients, five did not complete the trial (two patients withdrew [travel burden, severe pre-existing comorbidity], one was lost to follow-up, one developed of Graves disease, and one died of sepsis). Patients required a mean dose of 38.3 µg/kg of bodyweight (range 6.4-84.3) to attain T, concentrations within the target range. Serum T, (Poet's 50 RIRE PRO) concentration decreased from 4-97 nmol/L (SD 1-55) at baseline to 1-82 nmol/L (0-69) at month 12 (mean decrease Medicine 3-15 nmol/L, 95% CI 2-68-3-62; p<0-0001), while serum TSH concentrations decreased from 2-91 mU/L (SD 1-68)

PROME Z BREETS MOL BEARMES to 1-02 mU/L (1-14; mean decrease 1-89 mU/L, 1-39-2-39; p<0-0001) and serum free T, concentrations decreased Medical Centre, Rottestams, from 9.5 pmol/L (SD 2.5) to 3.4 (1.6; mean decrease 6.1 pmol/L (5.4-6.8; p<0.0001). Additionally, serum total T. Netherlands, Welkome Trust concentrations decreased by 31 · 6 nmol/L (28 · 0 - 35 · 2; p<0 · 0001) and reverse T, by 0 · 08 nmol/L (0 · 05 - 0 · 10; p<0 · 0001). Seven treatment-related adverse events (transiently increased perspiration or irritability) occurred in six (13%) patients. 26 serious adverse events that were considered unrelated to treatment occurred in 18 (39%) patients (mostly hospital Cambridge UK (C MOTOL MS) admissions because of infections). One patient died from pulmonary sepsis leading to multi-organ failure, which was unrelated to Triac treatment

Interpretation Key features of peripheral thyrotoxicosis were alleviated in paediatric and adult patients with MCT8 Necestation News Tolkhorts University deficiency who were treated with Triac. Triac seems a reasonable treatment strategy to ameliorate the consequences of untreated peripheral thyrotoxicosis in patients with MCT8 deficiency.

Funding Dutch Scientific Organization, Sherman Foundation, NeMO Foundation, Wellcome Trust, UK National and Genetic, Children's Institute for Health Research Cambridge Biomedical Centre, Toulouse University Hospital, and Una Vita Rara ONLUS. Hospital Toulouse University

of Paedlatric Cardiology

Neurology (FFM de Coo M.C)

K Chatteriee FRCP:- Paediatric Prof M Possi M.Di. Departmen

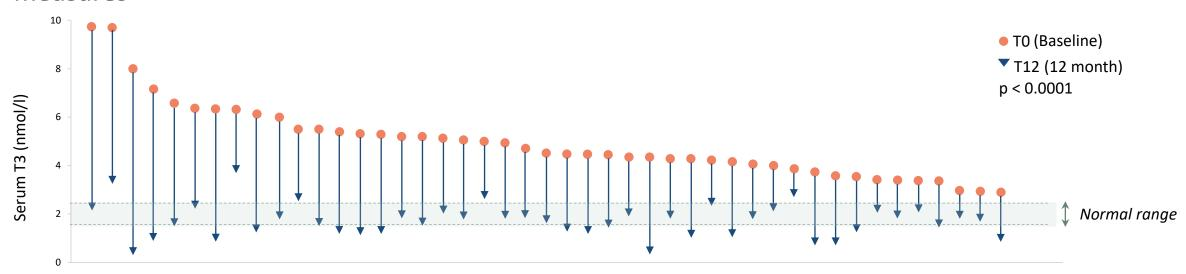
www.thelancet.com/diabetes-endocrinology Published online July 31, 2019 http://dx.doi.org/10.1016/52213-8587(19)30155-X

Corporate presentation | Egetis Therapeutics | 2023-08-29 Source: Groeneweg et al, Lancet D&E 2019;

Consistent, clinically relevant and highly significant results



Triac Trial I: Reached target level serum T3 & improvements in clinically relevant outcome measures



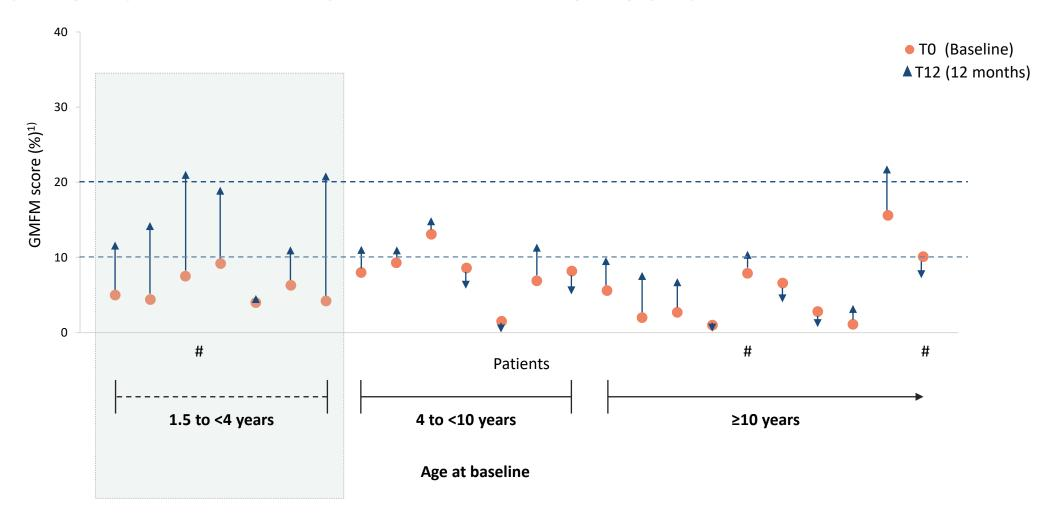
Endpoints	Baseline mean (\pm SD)	12 months mean (\pm SD)	Difference in means (95% CI)	p-value
Serum T3 (nmol/L)	4.97 (± 1.55)	1.82 (± 0.69)	-3.15 (-3.62, -2.68)	<0.0001
Weight to age (z score)	-2.98 (\pm 1.93)	-2.71 (\pm 1.79)	0.27 (0.03, 0.50)	0.025
Resting heart rate (bpm)	112 (\pm 23)	104 (\pm 17)	-9 <i>(-16, -2)</i>	0.01
Mean heart rate 24 h (bpm)	102 (\pm 14)	97 (± 9)	-5 <i>(-9, -1)</i>	0.012
SHBG (nmol/L)	212 (\pm 91)	178 (\pm 76)	-35 <i>(-55, -15)</i>	0.0013
Total cholesterol (mmol/L)	3.2 (\pm 0.7)	3.4 <i>(± 0.7)</i>	0.2 (0.0, 0.3)	0.056
CK (U/L)	108 (\pm 90)	161 (\pm 117)	53 <i>(27, 78)</i>	<0.0001

Source: Groeneweg et al; Lancet D&E 2019

Corporate presentation | Egetis Therapeutics | 2023-08-29

Triac Trial I: Indication of positive effect on neurocognitive development

In the youngest patients which is further studied in ongoing, fully recruited, Triac Trial II



Source: Groeneweg et al; Lancet D&E 2019

Corporate presentation | Egetis Therapeutics | 2023-08-29

Long-term efficacy and safety of Emcitate® in MCT8 deficiency patients



Published in October, 2021

ACCEPTED MANUSCRIPT

Long-term efficacy of T3 analogue Triac in children and adults with MCT8 deficiency: a real-life retrospective cohort study 3

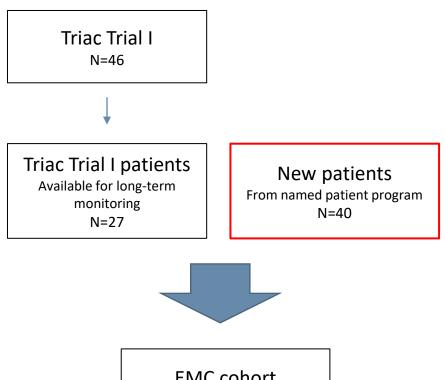


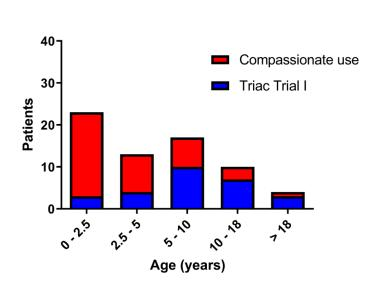
Ferdy S van Geest, Stefan Groeneweg, Erica L T van den Akker, Iuliu Bacos, Diana Barca, Sjoerd A A van den Berg, Enrico Bertini, Doris Brunner, Nicola Brunetti-Pierri, Marco Cappa ... Show more Author Notes

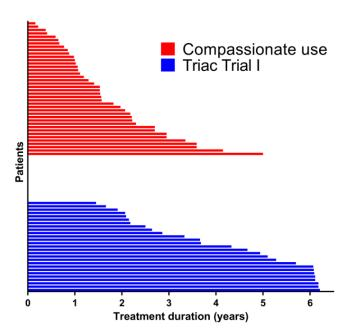
- Investigator-initiated real-world cohort study at 33 sites conducted by the Erasmus Medical Center
- Investigated efficacy and safety of Emcitate in 67 patients with MCT8 deficiency
 - Median baseline age of 4.6 years (range: 0.5–66 years) and were treated with tiratricol for up to 6 years, with a median of 2.2 years (range 0.2 – 6.2 years)
 - The primary endpoint in the study was the change in serum T3 concentration from baseline to last-available measurement
 - The pre-specified secondary endpoints were key measurements of clinical complications of chronic peripheral thyrotoxicosis

New patient cohort of equal size to the Triac Trial I

Long term follow up, up to >6 years



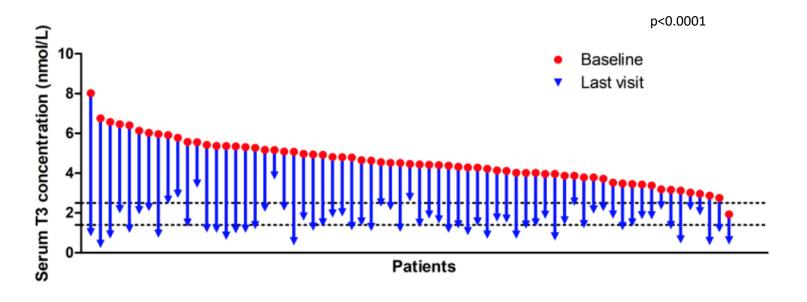


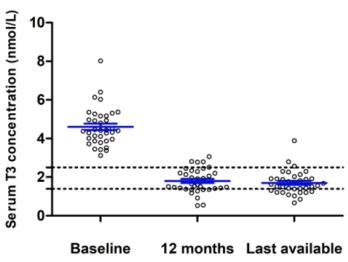


EMC cohort Published in JCEM N=67

New cohort confirms primary endpoint results in Triac Trial I

Fast and durable normalization of T3 values in almost all patients





Consistent, clinically relevant and highly significant results across endpoints

- Data confirm the positive results from previous study, Triac Trial I
- Normalization of serum T3 corresponds to improvement in thyroid hormone status in end target tissues
- Beneficial effects are maintained or continue to improve over time, up to six years
- Consistent efficacy seen across key clinical and biochemical parameters that were sustainably alleviated in patients with MCT8 deficiency regardless of age

Table 2: Changes from baseline to last visit in predefined outcomes

	Baseline mean (SD)	Last visit mean (SD)	Mean change (95% CI)	P value
Primary outcome				
T3 (nmol/L; n=67)	4.58 (1.11)	1.66 (0.69)	-2.92 (-3.23 to -2.61)	<0.0001
Secondary outcomes				
Anthropometric parameters and heart rate				
Body weight (kg; n=58)	17.8 (12.1)	23.6 (14.5)	5.7 (4.2 to 7.2)	
Weight-for-age Z score (n=58)	-2.81 (1.94)	-2.64 (1.81)	0.17 (-0.18 to 0.53)	0.3263
Δ Weight-for-age – predicted weight-for-age Z score (n=55)	0.07 (1.83)	0.79 (1.92)	0.72 (0.36 to 1.09)	0.0002
Height (cm; n=44)	101 (21)	116 (23)	15 (12 to 19)	
Height-for-age Z score (n=44)	-1.84 (1.77)	-1.92 (1.51)	-0.09 (-0.50 to 0.32)	0.6705
Δ Height-for-age – predicted height-for-age Z score (n=43)	-0.44 (1.38)	0.14 (1.41)	0.58 (0.12 to 1.05)	0.0139
Weight-for-height Z score (n=44)	-2.02 (2.49)	-1.50 (2.44)	0.52 (-0.35 to 1.39)	0.2358
Heart rate (bpm; n=48)	113 (21)	97 (20)	-17 (-24 to -10)	<0.0001
Heart rate-for-age Z score (n=48)	1.59 (0.89)	0.96 (1.01)	-0.64 (- 0.98 to -0.29)	0.0005
Thyroid function tests				
TSH (mU/L; n=62)*	3.32 (2.30)	0.95 (0.73)	-2.38 (-2.98 to -1.77)	<0.0001
Free T4 (pmol/L; n=64)	9.5 (2.3)	3.4 (1.6)	-6.1 (-6.7 to -5.4)	<0.0001
T4 (nmol/L; n=63)	54.2 (11.8)	18.1 (9.8)	-36.1 (-39.5 to -32.7)	<0.0001
Peripheral markers				
Sex hormone-binding globulin (nmol/L; n=48)	245 (99)	209 (92)	-36 (-57 to -16)	0.0008
Creatinine (µmol/L; n=47)	32 (11)	39 (13)	7 (6 to 9)	<0.0001
Creatine kinase (U/L; n=47)*	110 (87)	128 (80)	18 (-8 to 45)	0.2166

All outcomes were assessed in all patients who received Triac treatment longer than the mean time to optimal dose (5.0 months; N=64). Data are mean. Body weight-for-age Z scores were calculated using TNO growth calculator and heart rate-for-age Z scores were calculated using the Boston Z score calculator. Abbreviations: T3=tri-iodothyronine. TSH=thyroid-stimulating hormone. T4=thyroxine. *TSH and creatine kinase concentrations were log-transformed to ensure a normal distribution before paired t tests were done (nontransformed means [SDs] and mean changes [95% CIs] are presented for the sake of interpretability).



Regulatory features of *Emcitate* for MCT8 deficiency





Orphan drug designation for MCT8 deficiency

Eligibility: Market exclusivity 10y (EU) & 7y (US)



Fast track designation (FDA)

Eligibility: Six months review of NDA & rolling submission



Rare pediatric disease designation (FDA)

Eligibility: Priority review voucher upon approval*



MAA: All clinical data available (submission October 9, '23)

NDA: Small confirmatory study agreed with FDA (submission mid '24)





Orphan drug designation for RTH-beta

Eligibility: Market exclusivity for distinct indication

^{*}The voucher may be sold to another sponsor (2021-22 range: \$100m-\$110m)

Emcitate regulatory pathway to submissions in EU and US



The first potential treatment for MCT8 deficiency, an ultra rare genetic disease with high unmet medical need and no available treatment

Included in MAA in EU on October 9, 2023

Included in NDA in US mid 2024 under the Fast Track Designation

Triac Trial I

- Completed 2018 (Groeneweg, 2019)
- Open-label, international, multicentre study
- N= 46

EMC cohort study

- New data 2021 (van Geest, 2022)
- N= 27 from Triac Trial I & N= 40 new pts from compassionate use

Natural history

- Retrospective data, 2003 to 2019 (Groeneweg, 2020)
- N= 151

ReTRIACt Trial (Controlled study)

- N= 16
- Placebo controlled
- Top line results H1 2024

Not required for MAA or NDA submissions

Triac Trial II

- Open-label, international, multi-centre study
- Pts ≤ 30 months of age
- Focus on neurocognition
- N= 22
- Full 96 weeks data, expected mid 2024

Data already available

Egetis intends to submit MAA for Emcitate® to EMA on October 9, 2023, based on existing clinical data



- Based on regulatory interactions, Egetis concludes that available data from Triac Trial I and recently published long-term data are sufficient for a Marketing Authorisation Application (MAA) in Europe
- Having all clinical data required for regulatory submission already at hand significantly reduces the remaining risk for Emcitate
- The ongoing Triac Trial II will continue to further establish the effects of early intervention on the neurocognitive development aspects of the disease

Egetis intends to submit a marketing authorisation application for Emcitate® to the European Medicines Agency based on existing clinical data

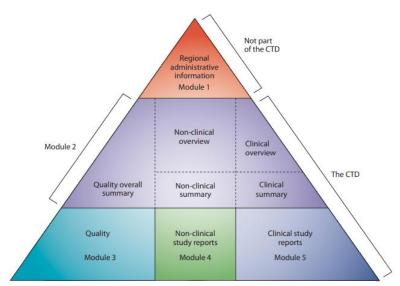
- Egetis concludes, based on recent regulatory interactions, that available Triac Trial I data together
 with recently published long-term data are sufficient for a Marketing Authorisation Application in
 Europe
- Having all clinical data required for regulatory submission already at hand significantly reduces the remaining risk for Emcitate
- Revised submission timelines will be communicated as soon as all parts of the regulatory dossier are confirmed
- Egetis will host a webcast today at 15:00 CET (9:00am ET)

Stockholm, Sweden, December 13, 2021 - Egetis Therapeutics AB (publ) (Nasdaq Stockholm: EGTX) today announced that after a pre-submission meeting held last week with concerned European regulatory agencies (EMA's Rapporteur and Co-Rapporteur), the Company concludes that the clinical data from the Triac Trial I (Groeneweg et al. 2019), together with the data from long-term treatment with Emcitate (tiratricol) for up to six years in 67 patients (van Geest et al. 2021) will be sufficient for a regulatory review of a Marketing Authorisation Application (MAA) to the European Medicines Agency for the treatment of monocarboxylate transporter 8 (MCT8) deficiency. Thus, all clinical data necessary for regulatory submission is already available. The ongoing Triac Trial II will continue to further establish the effects of early intervention on the neurocognitive development aspects of the disease.

"We are delighted with the outcome of the pre-submission meeting, giving us a clear path to our MAA submission, and subsequent regulatory review, based on existing clinical data. Having all clinical data required for regulatory submission already at hand significantly reduces the remaining risk for Emcitate and could also potentially enable an earlier submission in Europe than we had previously expected. This is a substantial opportunity for us and the European patients suffering from MCT8 deficiency. In parallel, as part of our efforts to make Emcitate available as soon as possible, we continue our dialogues with regulatory authorities in other jurisdictions to obtain their views on the available clinical data and its implications for regulatory submissions" said Nicklas Westerholm, CEO, Egetis Therapeutics.

Content in *Emcitate MAA* submission





Common technical document

- Regulatory submissions in major regions contain the same type of key information on Efficacy, Safety and Quality
 - presented in a common format (called CTD - Common Technical Document)

Key components of regulatory dossier



*Pending stability data

Treatment effects on T3 levels in MCT8-deficiency could provide a basis for marketing approval in the US - NDA targeted in mid 2024

- FDA acknowledges that a treatment effect on T3 levels and the manifestations of chronic thyrotoxicosis in MCT8-deficiency could provide a basis for marketing approval also in the US.
- 30-day, placebo-controlled small, treated patients, to be identified from treatment naïve patients and through our existing named patient program, will be conducted to verify the results on T3 levels seen in previous clinical trials and publications in a randomized **controlled** setting.
- An NDA in the US is targeted to be submitted in mid 2024 under the Fast Track Designation.
- A major step towards marketing authorization and increases the likelihood of success for *Emcitate* and the probability to receive a US Rare Pediatric Disease Priority Review Voucher (PRV).

Egetis concludes that demonstrating treatment effects on T3 levels in MCT8-deficiency could provide a basis for marketing approval for Emcitate® in the US

- Emcitate® (tiratricol) is the first potential treatment of MCT8 deficiency, a rare genetic disease with high unmet medical need and no available treatment
- In recent positive regulatory interactions, FDA acknowledges that a treatment effect on T3 levels and the manifestations of chronic thyrotoxicosis in MCT8-deficiency could provide a basis for marketing approval also in the US.
- An NDA in the US is targeted to be submitted in mid-2023 under the Fast Track Designation.
- A small, 30-day, placebo-controlled study in 16 treated patients, to be identified through the existing named patient program, will be conducted to verify the results on T3 levels seen in previous clinical trials and publications in a randomized controlled setting
- This is a major step towards a marketing application and increases the likelihood of success for Emcitate and the probability for Egetis to receive a US Rare Pediatric Disease Priority Review Voucher
- Egetis will host a webcast today at 15:00 CET (9:00am ET)

Stockholm, Sweden, January 18, 2022 - Egetis Therapeutics AB (publ) (Nasdaq Stockholm: EGTX) (the "Company") today announced that in recent regulatory interactions, the US Food and Drug Administration (FDA) acknowledges that demonstrating a treatment effect on thyroid hormone T3 levels and the manifestations of chronic thyrotoxicosis could provide a basis for marketing approval also in the US. Consequently, the Company now has an aligned regulatory strategy for EU and US. The Company intends to submit a New Drug Application (NDA) in the US for Emcitate® (tiratricol) for the treatment of monocarboxylate transporter 8 (MCT8) deficiency in mid-2023 under the Fast Track Designation granted by the FDA in October 2021. This follows the announcement in December 2021 of intention to submit the Marketing Authorisation Application (MAA) for Emcitate to the European Medicines Agency (EMA) based on existing clinical data on the manifestations of chronic thyrotoxicosis in MCT8 deficiency.

ReTRIACt: withdrawal of *Emcitate* in males with MCT8 Deficiency





Primary endpoint

 Proportion of participants who meet the rescue criterion (serum total T3 > ULN) during the 30-day double-blind Randomized Treatment Period

Secondary endpoints

Change in cardiovascular variables

Change in serum thyroid hormone variables

Description

Double-blind, randomized, multicenter placebo-controlled study

- Participants with stable maintenance treatment with Emcitate or treatment naïve patients
- Design agreed with FDA; Clinicaltrials.gov identifier: NCT05579327
- # of patients
- 16 patients, > 4 years of age
 Patients from NPU program and treatment naïve patients

Timetable

- First site initiated Q2 2023
- First patients recruited Q3 2023
- Completion expected H1 2024

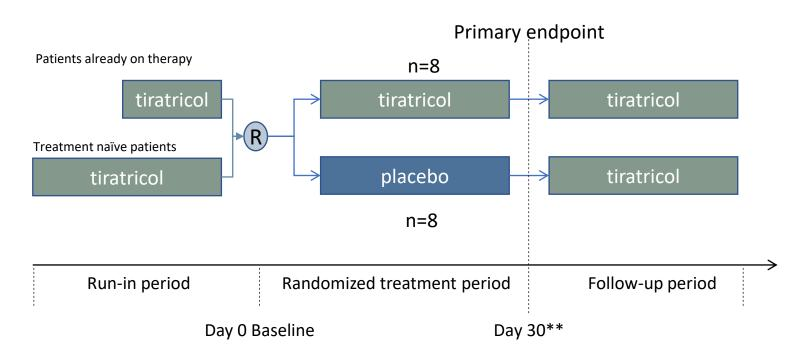


ReTRIACt – A randomized placebo-controlled withdrawal study designed to show an effect on the proportion of patients needing rescue treatment



Verifying previous results in single arm Triac Trial I and a real-world cohort study

- A 30-day, placebo-controlled withdrawal study in 16 treated patients, to verify the results on T3 levels seen in previous clinical trial and publications - but in a randomized controlled setting
- Design agreed with FDA (no change)
- The study allows for inclusion of both patients that are already on therapy, as well as patients that are previously treatment naïve
- Treatment naïve patients require a longer run-in period to stabilize T3 levels around normal range before randomization
- Thus, a higher proportion of treatment naïve patients will lead to an extended study duration.



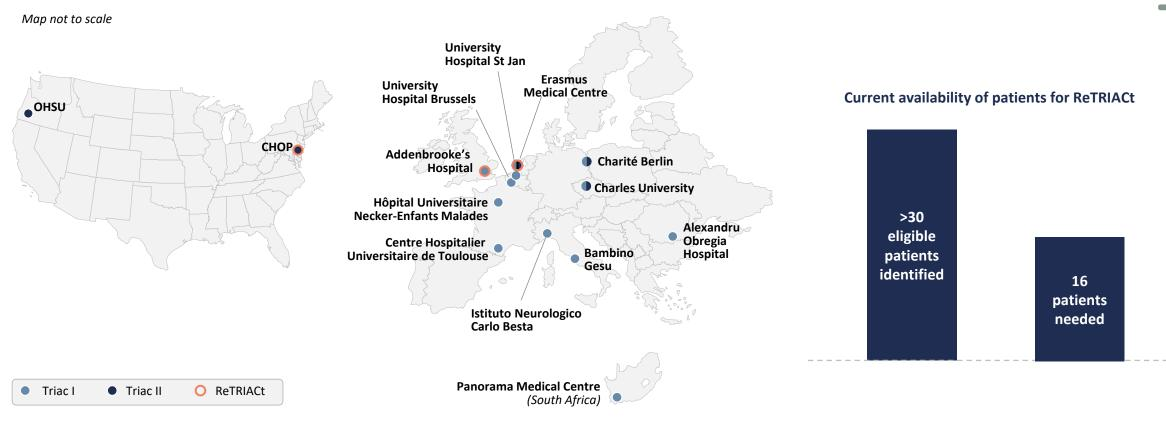
Primary endpoint: Proportion of participants who meet the rescue criterion (T3>ULN*) during the 30-day double-blind randomized treatment period

^{*} ULN: Upper Limit of Normal

^{**} Randomized treatment period ends after 30 days or when rescue criterion (T3 >ULN) is met, whichever comes first

Availability of patients at study sites in ReTRIACt





All 3 sites in ReTRIACt used in prior Triac Trial I and/or ongoing Triac Trial II

Triac I study sites include: Addenbrooke's Hospital (Cambridge, UK), Alexandru Obregia Hospital (Bucharest, Romania), Bambino Gesu (Rome, Italy), Centre Hospitalier Universitaire de Toulouse, France), Charité Berlin (Berlin, Germany), Charles University (Prague, Czech Republic), Erasmus Medical Centre (Rotterdam, Netherlands), Hôpital University Hospital Brussels (Brussels, Belgium) and University Hospital St Jan (Brugge, Belgium).

Triac II study sites include: Children's Hospital of Philadelphia (Philadelphia, Pennsylvania), Charité Berlin (Berlin, Germany), Charles University (Prague, Czech Republic), Erasmus Medical Centre (Rotterdam, Netherlands) and OHSU (Portland, Oregon).

Triac Trial II fully recruited: to establish effects of early intervention on neurocognitive development



Market approval not dependent on Triac Trial II data

Primary Objective

- Confirm findings from Triac Trial I in youngest age group
- Improvement in neurocognitive development as measured by GMFM¹ and BSID-III² compared to natural history controls

Secondary **Objective**

- Achievement of motor milestones (e.g. hold head, sit independently)
- Normalization of thyroid hormone function tests and markers of thyrotoxicosis

Description

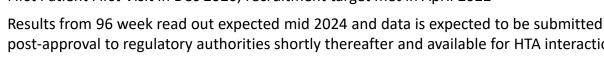
- Open label, multi-centre trial in very young children with MCT8 deficiency
- International trial with 10 centres in CZ, DE, IT, UK, FR, NL, US
- Design discussed and anchored with EMA and FDA
- ClinicalTrials.gov identifier: NCT02396459

of Patients

22 children, 0-30 months of age



- First Patient First Visit in Dec 2020, recruitment target met in April 2022
- post-approval to regulatory authorities shortly thereafter and available for HTA interactions
- Market approval not dependent on Triac Trial II data





Bayley Scales of Infant Development



Upcoming pipeline milestones





Emcitate®

- ✓ US & EU ODD RTH-b
- ✓ Recruitment completed in Triac Trial II, Q2 2022
- ✓ FPI ReTRIACt for US NDA
- Filing EU MAA Oct 9, '23

- Results ReTRIACt for US NDA
- Filing US NDA mid '24 under Fast Track Designation
- Results Triac Trial II
- EU approval and launch
- US approval and launch
- US Rare Pediatric Disease Priority Review Voucher

2022

2023

2024/25

FDA granted Rare Pediatric Disease designation to Emcitate®

US Rare Pediatric Disease Priority Review Voucher (PRV) provides a ~\$100m opportunity

Overview of PRV

- The FDA grants Rare Pediatric Disease designation (RPD) to therapies for serious or life-threatening diseases affecting fewer than 200,000 people in the USA.
- Sponsors holding a RPD can apply to receive Priority Review Voucher (PRV) upon approval.
- PRV program prolonged until 2026.
- Provides accelerated FDA review of a new drug application for another drug candidate, in any indication, shortening time to market in the US.
- The voucher may be sold or transferred to another sponsor.
- During 2021-23 PRVs have been sold ranging from \$100m-\$110m.

Examples of PRVs sold

Seller	Buyer	Value	Year
Liminal Biosciences	Undisclosed	\$105M	2021
Mirum Pharmaceuticals	Undisclosed	\$110M	2021
Rhythm Pharmaceuticals	Undisclosed	\$100M	2021
Albireo	Undisclosed	\$105M	2021
Biomarin	Undisclosed	\$110M	2022
BridgeBio	Undisclosed	\$110M	2022
Mallinckrodt	Novartis	\$100M	2022
Marinus Pharmaceuticals	Novo Nordisk	\$110M	2022
Sarepta	Undisclosed	\$103M	2023
a noid as an agreeut to the college of DTT			

Emcitate® - Commercial opportunity

Emcitate® – alleviating patient and societal burden

Aiming to provide value for both patients and society



Patients

- Median life-expectancy of MCT8 patients is 35 years¹
- Patients underweight for age or without ability to hold head have an even increased risk of premature death

Society

- All MCT8 patients have significant neurocognitive disability from early childhood and typically require constant, life-long supportive care
- A recent study in a condition with similar severity (SMA) estimated total healthcare cost (excluding treatment cost) to USD 138k per patient and year²



Emcitate holds potential to become the **first approved therapy** to address the root cause of MCT8 deficiency, restore thyroid hormone signaling and thereby **prevent disease progression**, alleviate symptoms and **prolong lives**



Emcitate supplied globally on a named patient basis

The named patient use (NPU) confirms the significant unmet medical need in MCT8 deficiency and the view on how Emcitate address it

- NPU and compassionate use programs
 - mechanisms to allow early access to a medicine prior to regulatory marketing approval
 - granted to pharmaceuticals under development for situations with high unmet medical needs and where no available treatment alternatives exist or are suitable
- FDA approved Expanded Access Program -Simplifies Process for Accessing Emcitate
- *Emcitate* is being supplied on a named patient basis, following individual approval from the national medicines agencies, to
 - over 180 patients
 - in over 25 countries



Patients Receiving Emcitate in NPU Program 180 170 160 150 140 130 120 110 100 90

Q1 '22

Q1 '21

Q2 '21

Q3 '21

Q4 '21

Q1 '23

Commercialization of *Emcitate*

Disease area conditions provide opportunity for lean commercialization

Favorable conditions for launch success

Addressing unmet medical need



Leading KOL support



Centralized, focused target groups of specialists eager to improve care



Treatment choice highly protocol driven



No competition



Stepwise establishing in-house commercial capabilities

- Preparing for 2024-25 launches in Europe and US, respectively
- Commercial organization of 40-50 employees at time of launch
- Aiming for rapid access to Emcitate for all MCT8 deficiency patients
- Plan to commercialize in rest of world through partners

Building commercial organization to execute on key activities at the right time for launch success



Key projects driven by recognized industry talents recruited to the Egetis Commercial & Medical Affairs Team

- Leadership team brings launch skills and best practices from in total 100+ years at international companies



Henrik Krook, SE VP, Commercial Operations





Anny Bedard, US President Egetis North America







Marianne Berrens-Peijnenburg, NL Global Head, Medical Affairs





John Walsh, US VP, Medical Affairs North America





Nadia Georges, CH SANOFI SANOF



Kate Sulham, US
VP, Market Access & Pricing





Peter Verwaijen, NL Global Head Marketing & Brand Strategy





Raymond Francot, CH GM for DE, AT, CH & Central & Eastern Europe





Nigel Nicholls, UK
GM for UK & Northern Europe





Sylvain Forget, FR GM Southern Europe (FR, ES, PT, IT, GR)



Focusing on Critical Areas for Launch Success



Aiming to Improve the Lives of MCT8 Deficiency Patients and their Caregivers

IDENTIFY PATIENTS

Boost disease awareness, educate on disease*, diagnosis and newborn screening



ENSURE ACCESS

Preparing for broad access to Emcitate as soon as possible after marketing authorization



^{*}Emcitate promotion will start at the time of marketing authorization (in line with legislations). Before that, external initiatives are focused on MCT8 deficiency.

Disease awareness initiatives are bearing fruit

- Awareness of MCT8 deficiency remains low also among specialists, with a high proportion of patients living without correct diagnosis
- Increasing disease awareness and facilitating diagnostic testing are key strategic imperatives for 2023
- Over 40 new patients identified in the US only this year
- Emcitate is presently being supplied on a named patient basis, following individual approval from the national regulatory agencies, to
 - over 180 patients
 - in over 25 countries
- An Expanded Access Program has been approved in the US, allowing access to Emcitate for patients that do not meet the inclusion criteria in ongoing clinical trials in the US

DISEASE AWARENESS
AND EDUCATION

COLLABORATION WITH PAGs & KOLs

EXHIBIT AT SCIENTIFIC/MEDICAL CONFERENCES



Increasing number of previously undiagnosed and treatment naïve patients are being identified



Aiming for broad access to *Emcitate* for affected families

Payer projects initiated to generate optimal reimbursed price

- No families should pay out of own pocket
- Payers in general accept higher prices for orphan drugs compared to traditional drugs and especially if they;
 - Address an ultra-rare disease, e.g.
 prevalence less than 1:50,000 people
 - Target a **severe** disease, i.e. life threatening/debilitating

• *Emcitate* fulfills these criteria, no other drugs available or being developed for MCT8 deficiency



1:70,000 males & even more rare in females



Severe impact on QoL, median survival 35y

The pricing & reimbursement work has started

1. VALUE IDENTIFICATION, POSITIONING & EVIDENCE
GENERATION

2. PRICE STRATEGY IMPLEMENTATION & VALUE COMMUNICATION

Aiming for that Emcitate as soon as possible after marketing authorization is financed through country specific reimbursement mechanisms and that no family would have to pay for treatment out of own pocket



Developing a compelling *Emcitate* clinical and economic value proposition to secure reimbursement & access

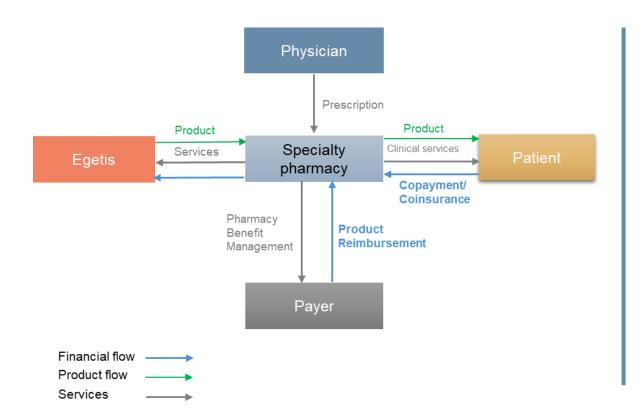
Key for payer assessments to describe unmet need & quantify burden of MCT8 deficiency

- The impact of MCT8 deficiency on patients and caregivers is underreported
- Significant clinical and economic burden, both direct and indirect, which will be described and quantified
- Currently generating data for payers to answer the question "What is the burden of MCT8 deficiency for patients & their caregivers?"
 - Vignette study Involving treating physicians to derive utility values for a defined range of MCT8 deficiency health states, suitable for costeffectiveness analysis
 - Caregiver study Generate burden of disease data (costs & QoL) from caregivers

The Challenges of Living with and Caring for a Child or Children Affected by Neuronal Cerolid plants of Children Affected by Neuronal Cerolid Children Affected Children Affected Children Affected Children Affected Children Affected Children Affected Children Child

Exclusive Distribution Model Through Speciality Pharmacy is Preferred option for Rare Disease





- Insurance resolution and contracting
- Prior authorization support
- Appeals
- Dedicated case managers
- Improves patient experience and outcomes
- Patient Assistance and Copay Support

US Pricing & Reimbursement

Relatively straight forward for ultra-orphans with key focus on rarity and severity of disease

Analogues selected based on:

- Rarity (ultra-orphan)
- Paediatric
- No treatment options
- Life-long treatment
- Disease severity

Emcitate's value drivers confirmed by US payer research:

"You have all the things here: terrible condition, ultra rare, deteriorating cognition, etc"

Chief Medical Officer Commercial Payer

"The product gets paid for because they are kids and they need outcomes"

Medical Director
Paediatrician
Medicaid

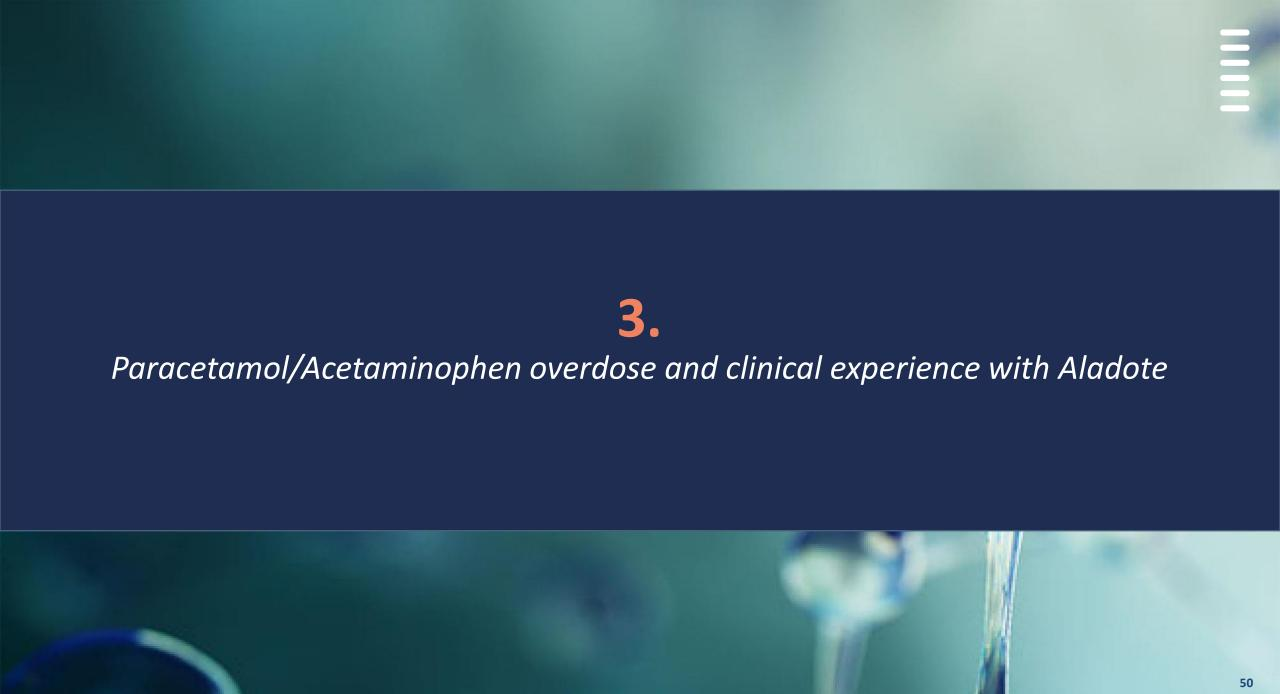
"If FDA approves this treatment, we will cover it."

Medical Director,
Paediatrician
Medicaid

US Payer Analogues

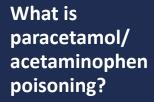
	Exondys® anti-sense oligonucleotide	Ravicti® Small molecule	Oxlumo® <i>iRNA</i>	Brineura® Recombinant enzyme	
Disease	Duchenne Muscular Dystrophy (13% of population)	Urea Cycle Disorders	Primary Hyperoxaluria	CLN2	
Rarity - less than 1:50,000 people	✓	✓	✓	✓	
Severity – life threatening/debilitating	✓	✓	✓	✓	
US gross annual treatment cost	\$750k	\$750k	\$500k	\$750k	





Paracetamol/acetaminophen poisoning

no adequate treatment for increased-risk patients



Minimum toxic dose of paracetamol/acetaminophen in adults is only 7.5g

- Risk factors include malnutrition, alcoholism and consumption of other medications
- Paracetamol/acetaminophen poisoning can lead to acute liver failure, liver transplant or death

How many does it affect?

- 19 billion units of paracetamol /acetaminophen packages are sold in the US alone every year
- >175,000 patients hospitalised globally per annum driven by 89,000 cases/year of paracetamol overdose in the US and 105,000 cases/year in the UK (~ 50% hospitalised)
- ~50% of paracetamol overdose cases are unintentional

Why is current treatment inadequate?

- Efficacy of current NAC (N-acetylcysteine) treatment decreases with time
- Approximately 25% of patients are late arrivals to hospitals (>8h) –
 late arrivals are at increased risk
- There is no effective treatment option for patients at increased risk

A new standard of care is needed

• Aladote® aims to become a new standard of care for patients with increased risk for liver injury in combination with NAC



Orphan drug candidate

with clear scientific and mechanistic rationale

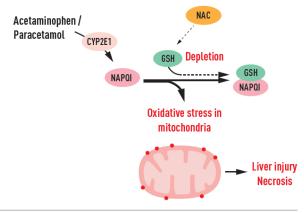
Early presenters (<8h) NAC treatment effective against liver injury

 Liver glutathione (GSH) replenished by NAC, toxic NAPQI metabolite excreted as GSH conjugate

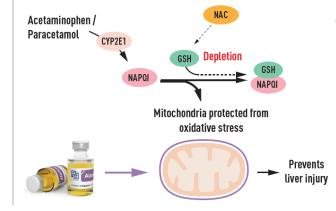


Late presenters (>8h) are at increased-risk for liver injury NAC treatment + Aladote® to prevent liver injury

Under NAC treatment alone liver GSH stores depleted by the toxic NAPQI metabolite -> oxidative stress, mitochondrial dysfunction and liver injury (necrosis)



 In most cases NAC effectively prevents liver injury i.e. limited need for Aladote®



Reactive nitrogen species (RNS), Reactive Oxygen Species (ROS)

 Aladote[®] (calmangafodipir) prevents ROS and RNS formation, restores mitochondrial energy production and prevents liver injury

Overview of completed Phase Ib/IIa



 Met primary endpoint of safety tolerability in the combination of Aladote[®] and NAC

- Results presented at the 58th Annual Meeting of the Society of Toxicology, EASL ILC in April, Vienna and published in Lancet's journal EBioMedicine in 2019
- Presented at, American College of Medical Toxicology (ACMT) and Society of Toxicology (SOT), as novel emerging treatments for acetaminophen/ paracetamol toxicity in 2021

Secondary objectives and results

 Measurements of Alanine transaminase (ALT), international normalised ratio (INR), keratin-18, caspase-cleaved keratin-18 (ccK18) and microRNA-122 (mir122) and glutamate dehydrogenase (GLDH) indicates that Aladote® reduce liver injury

Description

- An open label, rising-dose, randomized study exploring safety and tolerability of Aladote[®] co-treatment with NAC
- ClinicalTrials.gov identifier: NCT03177395

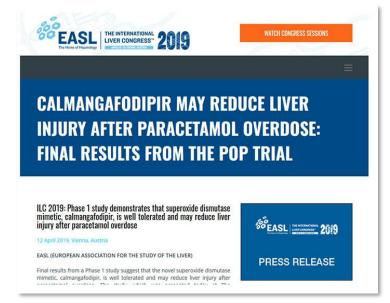
of patients

 Single ascending dose study in 3 dosing cohorts of 8 patients (N=24) as add-on to NAC regime

Timetable

- Initiated in June 2017 (first patient in)
- Completed in September 2018





Positive proof-of-principle Phase Ib/IIa results

Indicates that Aladote may reduce liver injury



Safety & tolerability

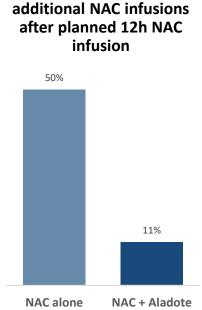
Event	NAC alone	NAC + 2 μmol/kg Aladote	NAC + 5 μmol/kg Aladote	NAC + 10 μmol/kg Aladote
Any AE	6 (100%)	6 (100%)	6 (100%)	6 (100%)
Any SAE	2 (33%)	4 (67%)	2 (33%)	3 (50%)
SAE Starting within 7 days	1 (17%)	1 (17%)	1 (17%)	2 (33%)

- Met primary endpoint of safety tolerability in the combination of Aladote® and NAC
- No AE or SAE probably or definitely related to Aladote®

Liver injury – ALT¹ pre-defined secondary outcome

Event	NAC alone	NAC + 2 μmol/kg Aladote	NAC + 5 μmol/kg Aladote	NAC + 10 μmol/kg Aladote
50% ALT increase	2 (33%)	0 (0%)	0 (0%)	1 (17%)
100% ALT increase	1 (17%)	0 (0%)	0 (0%)	1 (17%)
ALT >100 U/L at 10 hours	2 (33%)	0 (0%)	0 (0%)	0 (0%)
ALT >100 U/L at 20 hours	2 (33%)	0 (0%)	0 (0%)	0 (0%)

• ALT >100 U/L is the indication to stay in hospital



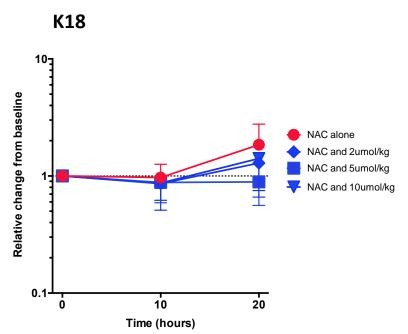
(n=3 out of 6)

% of patients needing

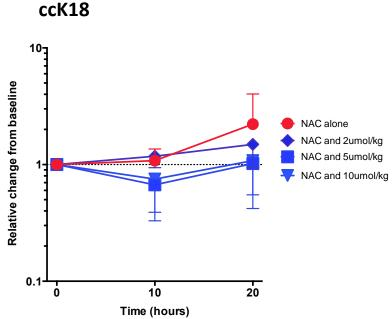
(n=2 out of 18)

Aladote® demonstrates consistent results of reduced liver injury as measured by exploratory biomarkers

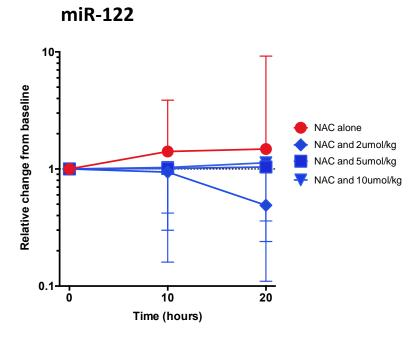




K18 is a measure of cell death and correlate with peak ALT activity during the hospital stay



ccK18, is a measure of cell death and correlate with peak ALT activity during the hospital stay



miR-122 is a liver specific early marker (micro-RNA) for acute liver injury which predicts a rise in ALT activity following paracetamol overdose

3.

Aladote® - Regulatory pathway to submissions in EU and US*

* In-house development of *Aladote* has been parked until *Emcitate* submissions have been completed

ALBATROSS: Phase IIb/III study for US/EU regulatory submission



Patient population

Patients who have overdosed on paracetamol with increased risk of liver damage due to late arrival at hospital (> 8h) who need treatment with NAC

NAC regimen

Approved 21 hours NAC regimen

Treatment groups

• 4 groups in combination with NAC: *Aladote* high dose; *Aladote* middle dose; *Aladote* low dose; Placebo

Initiation of active treatment

• IV (bolus) as soon as possible after randomization and after starting NAC treatment (but no later than 4 hours after starting NAC treatment)

Interim analysis

 Interim analysis after 35 patients per treatment group, which includes a futility analysis, dose selection and analysis of continued study size (number of patients)

Study size

250 patients planned

Efficacy endpoints

- Primary: Combination of ALT and INR
- Number (%) of patients who need extended NAC treatment after 21 hours
- Length of hospital stay
- Explorative biomarkers: K18, miR-122 and GLDH



Study countries

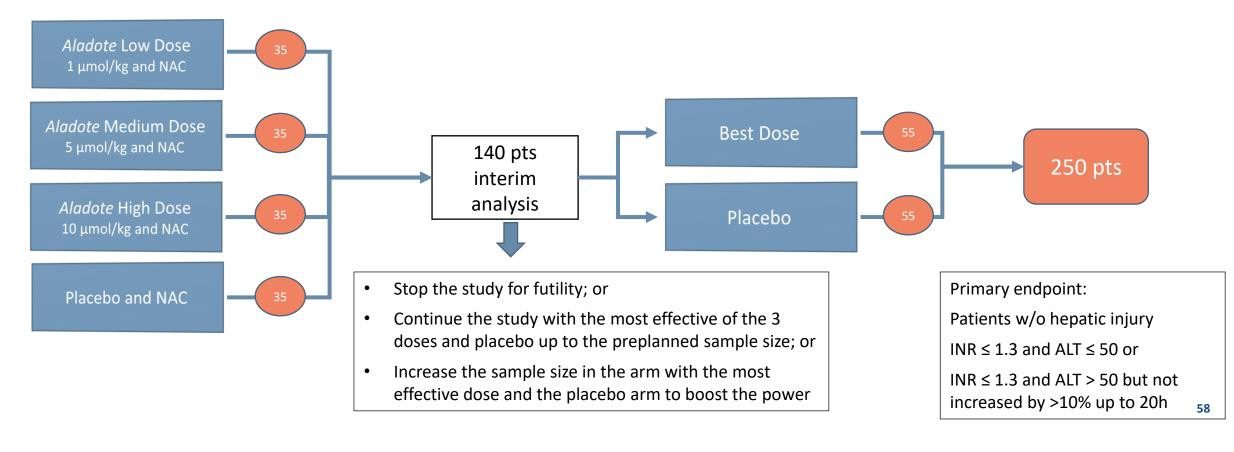
EU, UK and USA

ALBATROSS: Aladote Phase IIb/III study design



Seamless Phase IIb/III design

Based on the acetaminophen/paracetamol levels eligible patients will be randomised in a 1:1:1:1 ratio to one of the 4 treatment arms in combination with NAC:



Aladote clinical development timelines

- Orphan Drug
 Designation EU
- CTA pivotal
 Phase IIb/III study

- Interim analysis
- Recruitment completed and topline results

2022

 Start pivotal Phase IIb/III study (after Emcitate submissions have been completed)

tbc

tbc

- tbc
- Regulatory submissions Europe/US
- Europe/US approvals and launch
- Regulatory submissions ROW



Orphan drug designation in US and EU Composition of matter patent expires in 2032 Method of use patent until 2037 Aladote® - Commercial opportunity resentation | Egetis Therapeutics | 2023-08-29

Aladote- alleviating patient and societal burden

Aiming to provide value for both patients and society



POD is a life threatening condition with remaining medical needs

Patients

- POD (paracetamol/acetaminophen overdose) can lead to acute liver failure, liver transplant or death
- In US and UK together, yearly > 500 deaths due to POD and more people registered for liver transplantation

Society

- In the US the annual cost has been estimated at > \$1bn to treat patients with POD1
- The POD Emergency Department and inpatient cost is approximately USD 13-40k¹
- The average POD inpatient length of stay is 3.1 days with a variance of +4.4 days for the most severe cases¹
- US liver transplant costs USD 125-473k¹



With **Aladote**, the ambition is to **reduce hepatic injury** of POD and thereby contribute to **fewer hospitalization days**, **prevent need** for liver transplantation and **increase survival**

Commercialisation of *Aladote* for high-risk POD patients

Very cost-effective since possible to launch through members of Emcitate team



Favorable conditions for launch success

Addressing unmet medical need



Leading KOL support



Centralized, focused target groups of specialists eager to improve care



Treatment choice highly protocol driven



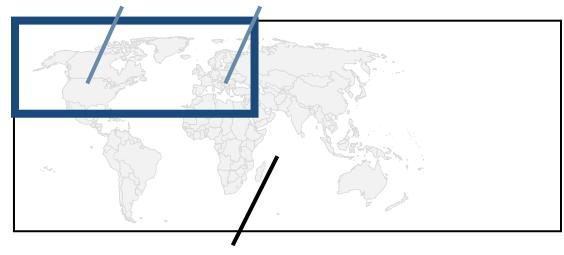
No competition



Addressing life-threatening condition

- Anologue antidotes priced at \$3.5k 50k
- National emergency hospital stocking guidelines gives opportunity to work through small team and still ensure rapid sales uptake

Hospitalized POD patients per year
US: > 40,000* patients Europe: > 140,000* patients



Commercialization in rest of world managed through partners

Analogue antidotes priced at \$ 3.5k - 50k



National emergency hospital stocking guidelines - opportunity for rapid market penetration

- Various antidotes, e.g. vs. drug overdosing, metal poisoning, snake bites and reversal of anticoagulant treatment effects
- Limit morbidity/mortality when used within appropriate time
- National recommendations for stocking of antidotes at hospitals providing emergency care
 - For getting payer/formulary committee acceptance to be stocked, antidotes are in general priced lower than traditional orphan drugs, despite
 often having orphan status
 - Getting included provides great opportunity for rapid market penetration
 - Praxbind stocked in 3,200 US hospitals < 3 years from launch
 - Andexxa sales \$112mn in US alone second year on market
- Analogue antidotes for comparable settings as Aladote have global average costs of \$ 3.5k 50k per treatment

	Naloxone hydrocloride	Praxbind	Andexxa/Ondexxya	Aladote (target profile)
Year of first approval	1971	2015	2018	NA
Poisoning indication	Opioid toxicity	Reversal of anticoagulant effects of the NOAC dabigatran	Reversal of anticoagulant effects of the factor Xa inhibitors apixaban & rivaroxaban	Paracetamol/ acetaminophen toxicity
Cost per treatment	Low since generic	\$ 3.5k – 4.5k	\$ 25k – 50k	TBD

The attractiveness of the orphan drug segment resentation | Egetis Therapeutics | 2023-08-29

Orphan drug segment – a highly attractive opportunity



Orphan drug designation is awarded to products targeting limited disease populations¹

More than 7,000 known rare diseases

Approx. 10% of the general population may be affected by a rare disease

Substantial unmet medical need for patients, only 5% of rare diseases have an approved therapy

Less extensive clinical trials
 Agile and faster development process
 Lower costs
 Lower development risk
 Free regulatory advice
 Reduced fees
 Expedited review
 Market exclusivity
 No or few competitors

Market

Well-defined patient populations with substantial unmet medical need

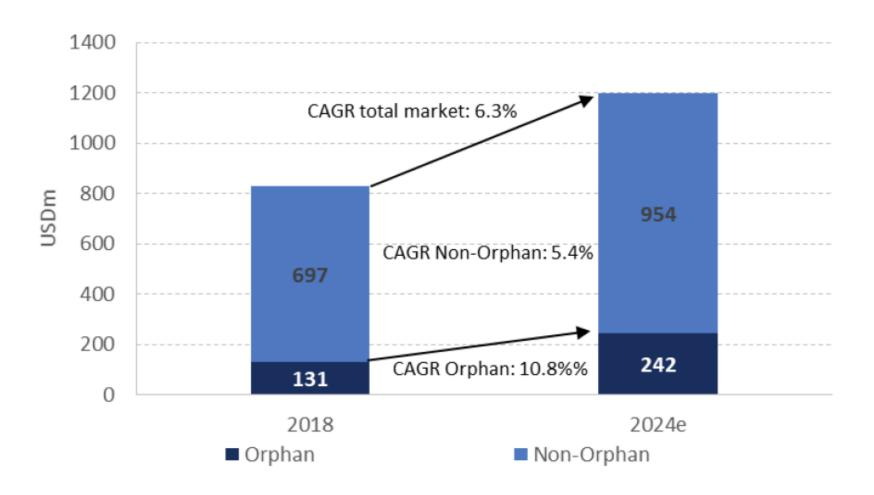
Highly focused target groups

Premium pricing

CAGR estimates of total pharmaceutical market vs orphan



The global orphan or rare disease market size was valued at an estimated USD 140 - 150 bn and is expected to grow at 10-14% CAGR over the coming five years.



5. *Summary* Corporate resentation | Egetis Therapeutics | 2023-08-29 67

EGTX – a de-risked biotech with substantial unlocked potential



- Late stage biotech "under the radar", developing the first therapy for a devastating genetic disorder
 - Strong team with established track record in the orphan drug space, including SOBI, Alexion, Biomarin, Biogen, Vertex, Sarepta, Shire and Wilson Therapeutics
- Strong and consistent data in clinical trials, demonstrating significant effects on key clinical outcomes
 - Supported by strong mechanistical rationale and data from animal models
- High likelihood to reach first market in 2024, already passed most of typical drug development risks
 - All clinical data necessary for regulatory approval in EU already at hand Submission October 9, 2023
 - A small and short trial reconfirming the effect on biomarker T3 under way to complete the US dossier Submission mid 2024
- Significant market opportunity with potential for premium orphan drug pricing
- Eligible for priority review voucher upon US approval, which can be sold for \sim 100 MUSD

Two highly promising orphan drug candidates

Emcitate® – Therapy for MCT8 deficiency

- MCT8 deficiency affects ~1:70,000 males: high unmet medical need, no available treatment. No competing sponsored products in clinical development
- Orphan Drug Designation in EU & US
- US Rare Pediatric Disease Designation, eligible for Priority Review Voucher. Fast track designation granted by FDA
- Triac Trial I (Phase IIb) completed with significant and clinically relevant effects on T3 levels and chronic thyrotoxicosis
- Real-world data published 2021 confirms long-term efficacy and safety of Emcitate
- MAA on October 9, 2023 based on existing clinical data
- NDA in mid 2024 under fast-track designation, after conducting a 30 days placebo-controlled study (ReTRIACt) in 16 patients to verify the results on T3
- Triac Trial II fully recruited; to establish the effects of early intervention on neurocognitive development, previously seen in Triac Trial I. Results expected mid 2024
- Over 180 patients are being treated with Emcitate on a named patient basis – Expanded Access Program implemented as requested by the FDA

Aladote® – To prevent acute liver injury caused by paracetamol poisoning

- Paracetamol poisoning is one of the most common overdoses with >175,000 hospital admissions globally per annum
- No adequate treatment exists for increased risk patients
- Orphan drug designation (ODD) granted in the US & EU
- Successful results from Phase Ib/IIa study in paracetamol overdosed patients
- Pivotal Phase IIb/III study planned for marketing authorization application in both US and FU
- No competing products in clinical development
- In-house development parked until Emcitate submissions have been completed

Upcoming pipeline milestones





Emcitate®

- ✓ US & EU ODD RTH-b
- ✓ Recruitment completed in Triac Trial II, Q2 2022
- ✓ FPI ReTRIACt for US NDA
- Filing EU MAA Oct 9, '23

- Results ReTRIACt for US NDA, H1 '24
- Filing US NDA mid '24 under Fast Track Designation
- Results Triac Trial II
- EU approval and launch
- US approval and launch
- US Rare Pediatric Disease Priority Review Voucher

2022

2023

2024/25

An integrated orphan drug company, focusing on late-stage development for commercialization



- Dedicated orphan drug company Two late-stage assets: **Emcitate** and **Aladote***
- Target Emcitate MAA 2023 and NDA 2024
- Highly attractive orphan drug segment
- Plan to launch through small in-house commercial organization in the EU and North America
- **Strong team** with late-stage orphan clinical development, registration and commercialization experience from:



Listed on NASDAQ Stockholm (EGTX) HQ in Stockholm, Sweden ~30 FTEs







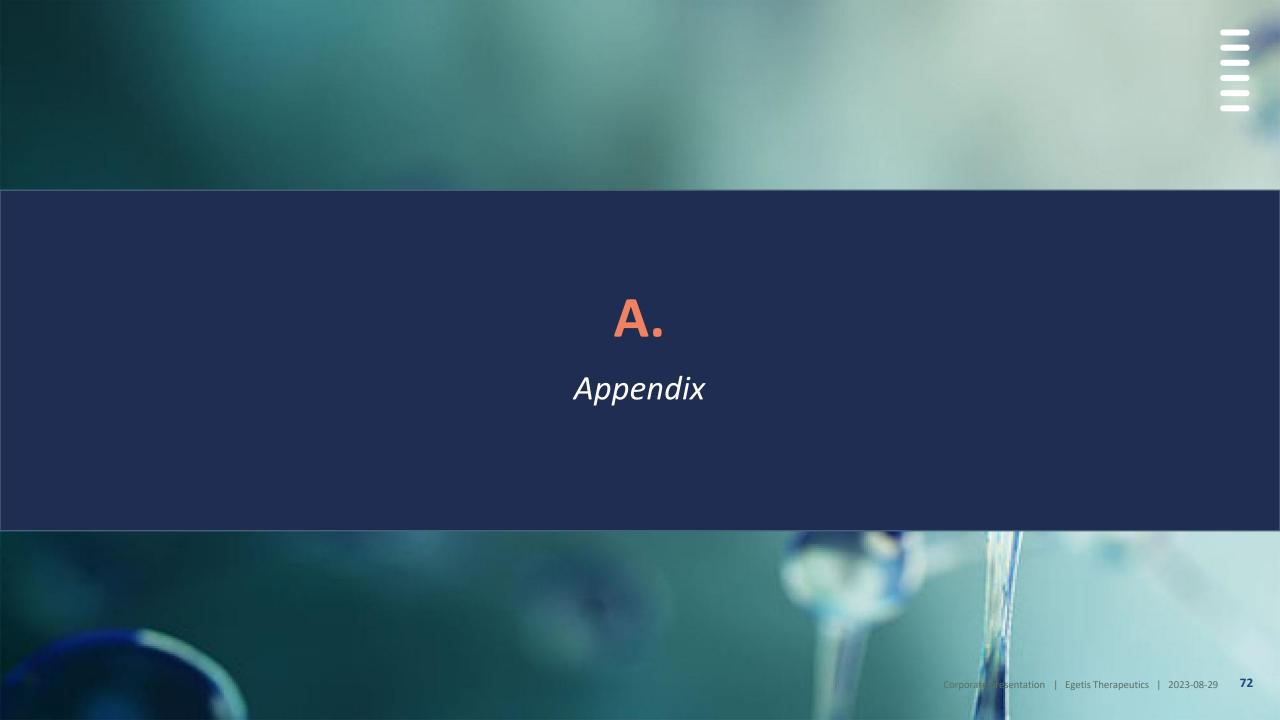










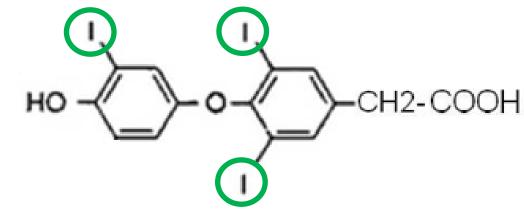


Discovery of *Emcitate* (Triac, tiratricol)



ROSALIND PITT-RIVERS M.Sc., Ph.D. Lond.

Triac (tiratricol)



Preliminary Communication

PHYSIOLOGICAL ACTIVITY OF THE ACETIC-ACID ANALOGUES OF SOME IODINATED THYRONINES

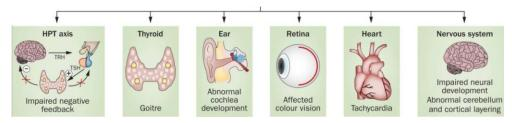
Resistance to Thyroid Hormone type Beta (RTH-β)

Potential indication expansion for Emcitate into non-overlapping patient population

Characteristics of RTH-β

- Caused by mutations in thyroid hormone receptor beta $(TR\beta)^1$
- Reduced target tissue response to thyroid hormone in TRβ dependent tissues
- Incidence 1:20,000 to 1:40,000 (both genders)
- Clinical heterogeneity, ranging from mild to severe
- Diagnosis: High T3&T4, normal/high TSH; confirmed by sequencing of the TRβ gene
- Clinical phenotypes: goiter, CV issues, failure to thrive, neurocognitive dysfunction

Overview of tissues affected in RTH-β



Emcitate as potential treatment for RTH-β

- Emcitate efficacious in restoring signaling in majority of TR β mutations in vitro
- Initial clinical experience demonstrates positive effects on key clinical symptoms in RTH-β patients, including cardiovascular, thyrotoxic and neuropsychiatric symptoms²
- Mechanistic rationale: *Emcitate* has a higher affinity than T3 for several TRβ-mutants identified
- Emcitate received orphan drug designation for RTH-β from FDA and EMA in 2022
- Development plan for Emcitate in RTH-β under evaluation

References:

- 1. Pappa & Refetoff (2021) Front. Endocrinol. 12, 656551
- 2. Anzai et al. (2012) Thyroid 22, 1069-1075

Leadership team with global experience & proven track record





Nicklas Westerholm CEO

- Joined 2017; Holds 212,976 shares
- AstraZeneca 1995-2017
- VP Late-stage development CVMD
- Executive Officer & VP Japan Operations
- Director Investor Relations



Yilmaz Mahshid, PhD

- Joined 2021; Holds 303,089 shares
- Investment Manager & Controller at Industrifonden
- Sell-side analyst at Pareto & Öhman
- CEO Medivir



Henrik Krook, PhD *VP Commercial Operations*

- Joined 2020; Holds 305,999 shares
- Commercial roles at Alexion, Novartis, Roche and Affibody



Karl Hård, PhD *VP IR, Communications & Business Development*

- Joined 2022; Holds 0 shares
- Redx Pharma, Optimum Strategic Communications, Kiadis, AstraZeneca



Anny Bedard

President Egetis North America

- Joined 2022; Holds 0 shares
- Commercial leadership roles at Shire and Sarepta



Kristina Sjöblom Nygren, MD

- Joined 2020; Holds 26,498 shares
- CMO and Head of Development at Santhera
- 18 years at SOBI, Wyeth & AstraZeneca
- Worked as physician in several clinical positions



Christian Sonesson, PhD

VP Product Strategy & Development

- Joined 2017; Holds 36,298 shares
- AstraZeneca 13 years
- Late-stage development expertise from FORXIGA, MOVANTIK, ONGLYZA, BRILINTA & QTERN



Katayoun Welin-Berger, PhD

VP Technical Operations

- Joined 2023; Holds 0 shares
- VP Operations at Calliditas Therapeutics
- Previously at BioGaia and AstraZeneca

Board of directors



Thomas Lönngren *Chair of the board since 2021*

- Shares in Egetis: 283,158
- MSc in social and regulatory pharmacy and a degree in Pharmacy, University of Uppsala.
- Previously Executive Director of the European Medicines Agency
- Board member, Compass Pathways & NDA Group



Peder Walberg *Board member since 2020*

- Shares in Egetis: 33,776,221
- Founder and CEO of Rare Thyroid Therapeutics
- MD and BSc in international economy and business administration, Uppsala University
- · Other assignments: Board Member, Immedica
- Previous assignments: Founder & CEO, Medical Need; Head, Business Development & Strategy, Swedish Orphan & SOBI; BoD, Wilson Therapeutics; identified decuprate for treatment of Wilson disease



Gunilla Osswald *Board member since 2017*

- Shares in Egetis: 40,000
- PhD in biopharmacy and pharmacokinetics
- Other assignments: CEO BioArctic AB



Mats Blom

Board member since 2021

- Shares in Egetis: 3,134,762
- BA, Business Administration & Economics, Lund University; MBA, IESE University of Navarra
- Other assignments: CFO NorthSea Therapeutics, Board member Hansa Biopharma, Auris Medical, Altamira Therapeutics & Pephexia Therapeutics



Elisabeth Svanberg

Board member since 2017

- Shares in Egetis: 37,676
- MD, PhD, Assoc Professor in surgery
- Other assignments: Chief Development Officer Ixaltis SA. Board member Leo Pharma, Amolyt Pharma, Galapagos and EPICS Therapeutics



Behshad Sheldon

Board member since 2023

- Shares in Egetis: 0
- BS in neuroscience
- Other assignments: Chair of the Board of FORCE (Female Opioid Research and Clinical Experts) in Princeton, NJ, Board Member, Camurus AB and Maxona Pharmaceuticals; EVP & MD, Biotech Value Advisors

Share Register, Cash and Market Cap



10 largest shareholders

Name	Capital	Votes	Num. of shares	Verified
Cetoros AB (Peder Walberg)	13.53%	13.53%	33 776 221	2023-06-28
Cidro Förvaltning AB (Peter Lindell)	10.30%	10.30%	25 700 000	2023-06-28
Fjärde AP-fonden	8.58%	8.58%	21 404 690	2023-06-28
Avla Holding AB (Kennet Rooth)	7.08%	7.08%	17 668 330	2023-06-28
Flerie Invest AB (Thomas Eldered)	5.48%	5.48%	13 680 571	2023-06-28
Handelsbanken Fonder	5.43%	5.43%	13 546 283	2023-06-12
RegulaPharm AB (Gudrun Hörnqvist)	4.22%	4.22%	10 531 660	2023-06-28
Linc AB (Bengt Julander 65.2%)	3.02%	3.02%	7 532 021	2023-06-28
Avanza Pension	2.22%	2.22%	5 542 013	2023-06-28
Unionen	1.98%	1.98%	4 942 499	2023-06-28
Total 10	61.83%	61.83%	154 324 288	

• Cash position: SEK 179M (~EUR 15M)*

Number of outstanding shares: 249.6M

MCap: ~SEK 1,05 billion**

• Listing venue: Nasdaq Stockholm Main Market

• Ticker: EGTX



Acquisition of Rare Thyroid Therapeutics on 5 November 2020

The combination will drive synergies

PledPharma and Rare Thyroid Therapeutics merged to launch a new company



PledPharma

- Team with profound late-stage drug development experience and strong trackrecord
- Listing on Nasdaq Stockholm provides access to public markets and capital as well as visibility
- Desired prospective partner in project collaborations. Previous major license agreement with Solasia
- Efficient internal organisation and strong corporate governance

Rare Thyroid Therapeutics

- Team with strong track-record of identifying and developing ODDs and creating shareholder value
- Strong network of external project advisors with specialist knowledge. Collaboration with Erasmus Medical Center in Rotterdam
- Founding team with experience from international launch and commercialisation of orphan drugs

Synergistic orphan drug focus

- 2020 accelerated PledPharma's strategic review
- Lead asset Aladote® facilitates the new pronounced strategic focus on orphan drug segment
- Emcitate® and RTT's capabilities fit well with the new strategy
- Build critical mass, generate synergies and improve operational effectiveness for projects in the orphan segment
- Size, vicinity and complementary capabilities allow for a fast and smooth integration

The acquisition and rights issue

Institutional investor base broadened

Acquisition

- On 5 November 2020, PledPharma acquired all outstanding common shares in Rare Thyroid Therapeutics
- Consideration consisted of a combination of PledPharma common shares and cash
- An upfront cash payment of SEK 60m
- 63.8 million shares representing approx 39% of the total number of outstanding shares in PledPharma post rights issues
- Owners of Rare Thyroid Therapeutics will receive a royalty of 3% of net sales generated through Emcitate^{®1}
- Owners of Rare Thyroid Therapeutics will also be granted 50% of the net proceeds from a potential sale of US Rare Pediatric Disease Priority Review Voucher related to Emcitate®

Rights issue

- Successfully raised SEK 250 million in oversubscribed rights issue (c. SEK 200m) and utilized overallotment option (c. SEK 50m)
 - Subscription price of SEK 5.25 per share corresponding to a 2.5 percent premium to close 2 October 2020
- Institutional investor base broadened
 - Overallotment Option, allocated to the Fourth Swedish National Pension Fund ("AP4"), NYIP (Nyenburgh Holding BV) and Nordic Cross
 - The proceeds will be used to finance: (i) the development of Emcitate® and Aladote® to market approval in Europe and USA (60%); (ii) initial commercial preparations (20%); (iii) general corporate purposes and financial flexibility (20%)





Thank you!

Egetis Therapeutics egetis.com karl.hard@egetis.com